

VEGA UPS Series

VM 10-100kVA 3/1 VT 10-200kVA 3/3 VT-HP 100-600kVA 3/3 With transformer isolated inverter

High Efficiency and Reliable Power Protection for:

- Datacenter and IT Systems
- Industrial Applications
- Medical, diagnostic and test devices
- Bank and Finance applications
- Chemical and Manufacturing process
- Emergency care systems for building

Optimal protection with highest efficiency

LEVER VEGA Series UPS is the top line in the power quality solutions for mission critical applications, including datacenters, industrial processes, building and medical emergency systems. From scalability to redundancy, from user-friendliness to maintainability, from parallel to connectivity, and from investment protection to lower cost of ownership, whichever value you need, VEGA provides industry leading efficiency.

In fact has been carefully designed to deliver maximum Return On Investment (ROI) and MTBF, with the quickest Mean Time To Repair (MTTR).


VEGA is an online double conversion UPS (VFI SS 111 – IEC EN 62040-3) with isolated inverter.

The VEGA Series range includes three-phase input and single-phase output versions from 10 to 100kVA with 6-Pulse thyristor rectifier (optional 12-Pulse for 60-80kVA) with and without optional input filter for harmonics-less distortion; from 10 to 200kVA three-phase input and output with 6-Pulse thyristor rectifier; from 100 to 600kVA three-phase input and output versions HP with IGBT Power Factor Correction rectifier.

Flexibility and dedicated solutions

VEGA Series has a flexible control which allows several operational configuration as On-Line or Normal Mode, Ecomode, Smart Active, Stand-by, Frequency Converter and Voltage Stabilizer. A broad range of accessories and options, complex configurations and system architectures can be achieved to guarantee maximum power availability and the option to add new UPS without interruption to existing users. Using the LEVER UPS Group Synchronizer (UGS) and Parallel Systems Joiner (PSJ), sophisticated inter group parallel and redundant systems can be achieved to provide the highest possible levels of resilience and availability.

VEGA UPS can be adapted to meet the most specific requirements. Contact LEVER offices to discuss customized or dedicated solutions for your site.

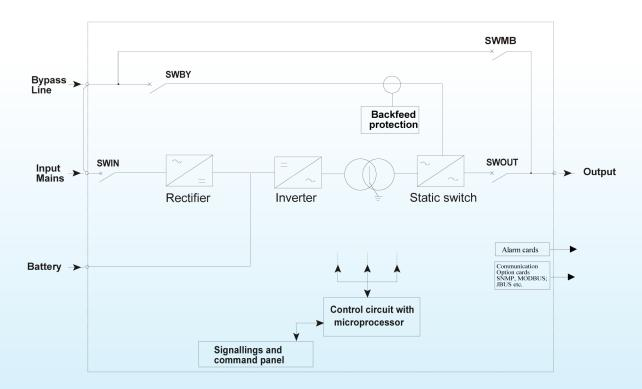


Inverter with transformer: full galvanic isolation

The output isolation transformer on the inverter, inside the UPS cabinet, provides galvanic isolation for the critical load improving versatility in system application:

- Galvanic isolation for medical loads and special infrastructure;
- Two truly separate network inputs (main and emergency), coming from two different sources (with different neutrals); this is particularly well suited to parallel system in order to ensure selectivity between either sources, thus improving the reliability of the entire installation;
- Installation in networks without neutral.

Typical VEGA UPS design includes as standard splitted input and bypass line, inverter with transformer for total isolation Input-Bypass-Output-Maintenance disconnectors, Backefeed protection for your network:



Maximum availability

Distributed or centralized parallel configuration of up to 8 units per redundant (N+1) or power parallel system. Parallel configurations between model with different power ratings are also possible.

Hot System Expansion (HSE): allows the addition of a further UPS into an existing system, without the need to switch off the working UPS or transfer them to bypass mode. This guarantees maximum load protection, even during maintenance and system expansion.

Efficiency Control System (ECS): a system to optimize the operating efficiency of parallel systems, according

Maximum levels of availability, even in the event of an interruption to the parallel bus cable: the system is 'FAULT TOLERANT'. It is not affected by connections cable faults and continues powering the load without disruption, signaling an alarm condition.

VEGA-HP: Zero Impact Source

The VEGA-HP Series features the added advantages of the Zero Impact Source formula offered by an IGBT-based rectifier. Such eliminates problems related with installation in networks with limited power capacity, where the UPS is supplied by a generator set or anywhere there compatibility problems with loads generating current harmonics. VEGA-HP has very low input Total Harmonic Distortion in current, less than 3% in all load conditions and input Power Factor 0.99, plus the start-up delay function to restart the rectifier when mains power is really restored. Such input features provide saving cost in installation because smaller circuit protections devices, smaller electrical infrastructure (as genset and transformer) and less wiring size.

Intelligent battery care: best battery performances

VEGA UPS battery care system consists of several features to optimize the battery performances and operating life, for example:

- Dual level charging to reduce the charging time.
- Deep discharging protection to reduce the ageing.
- Temperature compensation.
- Automatic and Manual Battery test.
- Charge blocking system to reduce electrolyte consumption.
 VEGA can operate with Open Vented and VRLA, Gel, Ni-Cd batteries.

Advanced communications

- Advanced multi-platform communications for all operating systems and network environments: PowerShield monitoring and shutdown software included, with SNMP agent, for Windows operating systems 8, 7, 2008, Vista, 2003, XP, Linux, Mac OS X, Sun Solaris, Linux, Novell and other Unix operating systems (IBM AIX on RS6000 PowerPC, HP UNIX, SUN Solaris INTEL, SUN Solaris SPARC, SCO OpenServer 5, SCO UnixWare, Silicon Graphics IRIX, DEC UNIX, Compaq Tru64 UNIX, Digital UNIX, BSD UNIX, NCR Unix, FreeBSD UNIX, Open VMS).
- The UPS is provided with a cable for direct connection to a PC (Plug and Play).
- Compatible with TeleNetGuard for remote monitoring.
- Double RS232 serial port.
- Communications slot for network adapter installation; EPO contact (Emergency Power Off) for switching off the UPS by remote emergency button.
- · Remote display panel with graphic display.

MODEL	VM010	VM015	VM020	VM030	VM040	VM060	VM080	VM100		
Nominal Power (kVA)	10	15	20	30	40	60	80	100		
Active Power (kVA)	9	13.5	18	27	36	54	72	90		
	INPUT									
Input Voltage to Rectifier	380/400/415 Vac 3-phase, 3-wire									
Input Voltage to Bypass	380/400/415 Vac 3-phase + N, 4-wire									
Permissible Input Voltage		400V +20% / - 25%								
Input Frequency		50 or 60 Hz								
Permissible Input Frequency					65 Hz					
Input THDI with input filter		< 5% at nominal voltage and full load								
Input Power Factor		> 0,9 with input filter at nominal voltage								
Flex Power Walk-In	0 – 120 sec (selectable)									
Dottom: Time	VRLA (Valve Regulated Lead Acid), Wet, Ni-Cd									
Battery Type						<u> </u>				
Nominal battery Bus		Color			Voltage: 43					
End Cell Voltage		Selec	table from			VKLA / Wel	ceiis)			
DC Ripple Voltage Temperature compensation				•	MS value) lable					
remperature compensation					PUT					
Invertor Type			ICPT by		ave PWM co	ntrolled				
Inverter Type Output Voltage					-phase + N					
Output Voltage Regulation					-priase + iv 12Vac (phas					
Output Frequency		50	or 60 Hz (F				ام)			
Static Variation		30	01 00 112 (1			iue seieciai	yic)			
Dynamic Variation		± 1% ± 5%								
Output Frequency Regulation			+		battery mod	le)				
Voltage Distortion THDV			_), 2% (max)					
Crest Factor Load Capability			3.1 (rith IEC 620					
Speed of frequency variation					le from 0,1					
Overload Conditions	110% fc	r 60 minute	es, 125% fo				% of Nomi	nal Load)		
Short circuit Current			or 1 second							
Inverter efficiency (%)					5%		,			
Voltage Displacement			120° ± 1°	el (with 10	0% unbala	nced load)				
	SYSTEM PARAMETERS									
UPS Efficiency	up to 98% in ECOmode and Smart Active									
	PHYSICAL PARAMETERS & STANDARDS									
Dimensions WxDxH (mm)		5	55x740x14	าก		800x74	800x80			
		J.	JJX/ 4UX 14	JU		00074	UX 1400	x1900		
Weight without batteries (kgs)	200	220	230	270	302	440	500	580		
Noise level at 1m		60 dBA				62 dBA				
Operating temperature	0 ÷ +40°C									
Relative humidity	< 95% non-condensing									
Altitude site	< 1000m without derating									
Colour	Light Grey 7035									
IP Rating	IP20 (further as request)									
Remote signals	Dry contact (as standard)									
Remote Controls	EPO and Bypass (as standard)									
Communications	CNINAE	Double RS232 port + 2 slots for communications interface SNMP Adapter, Centralized Monitoring Software, Thermal and Humidity sensors,								
Options for communication	SNIME			-			-	HSOFS,		
Ctandarda	J-Bus/ModBus, ProfiBus, Additional programmable contacts IEC 62040-3, IEC 62040-2, IEC 62040-1-1,									
Standards	0.0									
Classification as IEC 60040.0	CE Mark; IEC 62040-1-1, EN 50091-2, EN 60950, EN 60529 and VFI 111									
Classification as IEC 62040-3 Cable entrance	(Voltage Frequency Independent) VFI-SS-111									
Moving the UPS	Bottom Transpallet									
Storage temperature		-25 ÷ +70°C								
Swaye willyciallif				-20 ÷	+10 G					

MODEL	VT010	VT015	VT020	VT030	VT040	VT060	VT080		
Nominal Power (kVA)	10	15	20	30	40	60	80		
Active Power (kVA)	9	13.5	18	27	36	54	72		
	INPUT								
Input Voltage to Rectifier	380/400/415 Vac 3-phase, 3-wire								
Input Voltage to Bypass	380/400/415 Vac 3-phase + N, 4-wire								
Permissible Input Voltage	400V +20% / - 25%								
Input Frequency	50 or 60 Hz								
Permissible Input Frequency				45 – 65 Hz					
Input THDI with 5th input filter	< 8% at nominal voltage and full load								
Input Power Factor	> 0,9 with input filter at nominal voltage								
Flex Power Walk-In	0 - 120 sec (selectable)								
				PARAMETE					
Battery Type		VR	LA (Valve Reg			-Cd			
Nominal battery Bus				(Float Voltag					
End Cell Voltage		Selectal	ole from 1.65		<u> </u>	Net cells)			
DC Ripple Voltage			<	1% (RMS val	ue)				
Temperature compensation				Available					
				OUTPUT					
Inverter Type				Sinewave PW					
Output Voltage				Vac 3-phas)			
Output Voltage Regulation	from 360Vac to 420Vac 3-phase								
Output Frequency		50 or	60 Hz (Frequ		er Mode sele	ctable)			
Static Variation		± 1%							
Dynamic Variation			0.05	± 5%					
Output Frequency Regulation		± 0,05% (on battery mode)							
Voltage Distortion THDV		1% (typical), 2% (max) 3:1 (compliant with IEC 62040-3)							
Crest Factor Load Capability Speed of frequency variation			· ·						
Overload Conditions	110% for	60 minutos		(settable from		ıte (% of Nom	inal Load		
Short circuit Current	11076101		1 second in c				illai Luau,		
Inverter efficiency (%)		230% 101	1 Second III C	95%	1011 (70 01 1101	IIIIai Luau)			
Voltage Displacement		1	20° + 1° al (ı		halanced Inc	ad)			
voltage Displacement	120° ± 1° el (with 100% unbalanced load) SYSTEM PARAMETERS								
UPS Efficiency	up to 98% in ECOmode and Smart Active								
or 3 Efficiency	PHYSICAL PARAMETERS & STANDARDS								
Dimensions WxDxH (mm)			555x740x140			1	0x1400		
Weight without batteries (kgs)	228	241	256	315	335	460	540		
Noise level at 1m			dBA			62 dBA			
Operating temperature				0 ÷ +40°C					
Relative humidity	< 95% non-condensing								
Altitude site	< 1000m without derating								
Colour	Light Grey 7035								
IP Rating	IP20 (further as request)								
Remote signals	Dry contact (as standard)								
Remote Controls	EPO and Bypass (as standard)								
Communications	Double RS232 port + 2 slots for communications interface								
Options for communication	SNMP Adapter, Centralized Monitoring Software, Thermal and Humidity sensors,								
	J-Bus/ModBus, ProfiBus, Additional programmable contacts								
Standards	IEC 62040-3, IEC 62040-2, IEC 62040-1-1,								
	CE Mark; IEC 62040-1-1, EN 50091-2, EN 60950, EN 60529 and VFI 111								
Classification as IEC 62040-3	(Voltage Frequency Independent) VFI-SS-111								
Cable entrance	Bottom								
Moving the UPS	Transpallet								
Storage temperature	-25 ÷ +70°C								

MODEL	VT100	VT120	VT160	VT200				
Nominal Power (kVA)	100	120	160	200				
Active Power (kVA)	90	108	144	180				
		INF						
Input Voltage to Rectifier	380/400/415 Vac 3-phase, 3-wire							
Input Voltage to Bypass	380/400/415 Vac 3-phase + N, 4-wire							
Permissible Input Voltage	400V +20% / - 25%							
Input Frequency	50 or 60 Hz							
Permissible Input Frequency	45 – 65 Hz							
Input THDI with 5th input filter	< 10% at nominal voltage and full load							
Input Power Factor	> 0,9 with input filter at nominal voltage							
Flex Power Walk-In	0 – 120 sec (selectable)							
- · · -		DC PARA						
Battery Type	VRLA (Valve Regulated Lead Acid), Wet, Ni-Cd							
Nominal battery Bus		396Vdc (Float						
End Cell Voltage	Selec	table from 1.65 to 1.90	<u> </u>	cells)				
DC Ripple Voltage		< 1% (RM						
Temperature compensation		Avai						
		OUT						
Inverter Type	IGBT-based Sinewave PWM controlled							
Output Voltage		380/400/415 Vac 3	<u>'</u>					
Output Voltage Regulation	50	from -8%		41-2				
Output Frequency Static Variation	50	or 60 Hz (Frequency C		ale)				
	± 1% ± 5%							
Dynamic Variation								
Output Frequency Regulation Voltage Distortion THDV	± 0,05% (on battery mode) 1% (typical), 2% (max)							
Crest Factor Load Capability								
Speed of frequency variation	3:1 (compliant with IEC 62040-3)							
Overload Conditions	1 Hz/sec (settable from 0,1 to 3)							
Short circuit Current	110% for 60 minutes, 125% for 10 minutes, 150% for 1 minute (% of Nominal Load)							
Inverter efficiency (%)	250% for 1 second in current limitation (% of Nominal Load) 95%							
Voltage Displacement								
voltage Displacement	120° ± 1° el (with 100% unbalanced load) SYSTEM PARAMETERS							
UPS Efficiency	up to 98% in ECOmode and Smart Active							
or o Emorally	PHYSICAL PARAMETERS & STANDARDS							
Dimensions WxDxH (mm)		800x80						
Weight (kgs)	600	610	690	790				
Noise level at 1m	65 dBA		68 dBA					
Operating temperature	0 ÷ +40°C							
Relative humidity	< 95% non-condensing							
Altitude site	< 1000m without derating							
Colour	Light Grey 7035							
IP Rating	IP20 (further as request)							
Remote signals	Dry contact (as standard)							
Remote Controls	EPO and Bypass (as standard)							
Communications	Double RS232 port + 2 slots for communications interface							
Options for communication	SNMP Adapter, C	entralized Monitoring S	oftware, Thermal and	Humidity sensors,				
	J-Bus/l	J-Bus/ModBus, ProfiBus, Additional programmable contacts						
Standards	IEC 62040-3, IEC 62040-2, IEC 62040-1-1,							
	CE Mark; IEC 62040-1-1, EN 50091-2, EN 60950, EN 60529 and VFI							
Classification as IEC 62040-3		(Voltage Frequency Ind	<u> </u>					
Cable entrance	Bottom							
Moving the UPS	Transpallet							
Storage temperature	-25 ÷ +70°C							

MODEL	VT100 HP	VT120 HP	VT160 HP	VT200 HP	VT250 HP	VT300 HP	VT400 HP	VT500 HP	VT600 H	
Nominal Power (kVA)	100	120	160	200	250	300	400	500	600	
Active Power (kVA)	90	108	144	180	225	270	360	450	540	
					INPUT					
Input Voltage to Rectifier	380/400/415 Vac 3-phase + N, 4-wire									
Input Voltage to Bypass	380/400/415 Vac 3-phase + N, 4-wire									
Permissible Input Voltage	400V +20% / - 25%									
Input Frequency	50 or 60 Hz									
Permissible Input Frequency		45 – 65 Hz								
Input THDI		< 3%								
Input Power Factor		> 0,99								
Flex Power Walk-In					0 sec (sele					
B			\/D A 4		PARAMET					
Battery Type			VRLA (\		lated Lead		t, Ni-Cd			
Nominal battery Bus					Float Volta		. / / / /			
End Cell Voltage		Se	electable fr		1.90 V/ce		A / Wet ce	IIS)		
DC Ripple Voltage				< 1	% (RMS va	ilue)				
Temperature compensation					Available					
Inventor Tune			ICD:	T boood C	OUTPUT	1/1\1 oontus	اما			
Inverter Type					inewave P					
Output Voltage Output Voltage Regulation			380		Vac 3-phas 1 -8% to +		wire			
Output Frequency			50 or 60 L		ncy Conver		oolootoblo	١		
Static Variation			30 01 00 1	ız (Frequei	± 1%	ter mode :	selectayle,)		
Dynamic Variation					± 1%					
Output Frequency Regulation				± 0.05%	on batter	v mode)				
Voltage Distortion THDV										
Crest Factor Load Capability		1% (typical), 2% (max) 3:1 (compliant with IEC 62040-3)								
Speed of frequency variation	1 Hz/sec (settable from 0,1 to 3)									
Overload Conditions	110%	for 60 mir						of Nomina	I Load)	
Short circuit Current		110% for 60 minutes, 125% for 10 minutes, 150% for 1 minute (% of Nominal Load) 250% for 1 second in current limitation (% of Nominal Load)								
Inverter efficiency (%)					95%	(1111				
Voltage Displacement	120° ± 1° el (with 100% unbalanced load)									
	SYSTEM PARAMETERS									
UPS Efficiency			up to 9	98% in EC	Omode and	d Smart Ad	ctive			
	PHYSICAL PARAMETERS & STANDARDS									
Dimensions WxDxH (mm)	800x85	0x1900	100	00x850x19	900	1500x10	00x1900	2100x10	00x1900	
Weight (kgs)	656	700	800	910	1000	1400	1700	2100	2400	
Noise level at 1m			63-68 dBA	١		70-72 dBA				
Operating temperature	0 ÷ +40°C									
Relative humidity		< 95% non-condensing								
Altitude site	< 1000m without derating									
Colour	Light Grey 7035									
IP Rating	IP20 (further as request)									
Remote signals	Dry contact (as standard)									
Remote Controls	EPO and Bypass (as standard)									
Communications	Double RS232 port + 2 slots for communications interface SNMP Adapter, Centralized Monitoring Software, Thermal and Humidity sensors,									
Options for communication	SNN				-			-	sors,	
	J-Bus/ModBus, ProfiBus, Additional programmable contacts IEC 62040-3, IEC 62040-2, IEC 62040-1-1,									
Standards		DE 14 : "		,			•			
Oleanification		JE Mark; I	EC 62040-	1-1, EN 50	0091-2, EN	i 60950, E	N 60529 a	and VFI 11	1	
Classification as		(Voltage Frequency Independent) VFI-SS-111								
IEC 62040-3			,9	1	· .	-, '	-			
Cable entrance	Bottom									
Moving the UPS		Transpallet								
Storage temperature				-;	25 ÷ +70°	U				

Redundant configurations

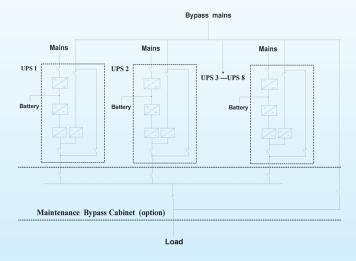
VEGA Series is designed to include numerous useful optional configuration for redundancy in case of very critical loads.

The top 4 are listed below:

Parallel configuration up to 8 units with distributed bypass

Parallel architecture to ensure redundancy of the power source, adding an optional parallel kit for each UPS.

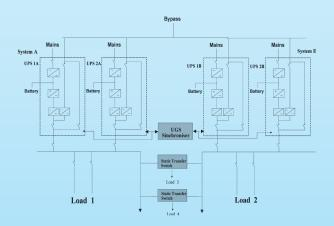
+ Flexibility and modularity and no single point of failure.



Dynamic dual bus configuration

Solution to ensure redundancy up to the distribution of the power supply to the loads and improved STS operation.

+ Downstream fault discrimination.

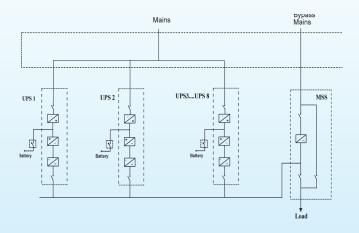


UPS Group Synchronizer (UGS) allows two or more nonparallel UPS devices to remain synchronized even during mains power failure. The UGS also enables a LEVER UPS to be synchronized with another source that is independent and with a different power rating.

Parallel configuration up to 8 units with common bypass

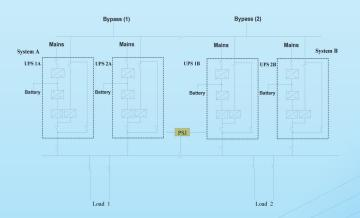
Parallel architecture to ensure redundancy of the power source, with autonomous static and maintenance bypass management.

+ Selectivity of downstream faults in bypass mode.



Dual bus system configuration

Solution to ensure redundancy of the power supply even during maintenance. **+ High availability and redundancy.**



Parallel Systems Joiner (PSJ) allows two groups of UPS in parallel whilst operating, in the event of maintenance (with no interruption to the output), using a power coupling switch. Should one of the UPS in one of the parallel groups fail, it is automatically excluded. The PSJ connects the remaining UPS, to the other parallel group via an external bypass, in order to continue to guarantee load redundancy.

Energy Cost Saving with the Smart Active operating mode

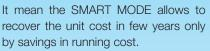
The LEVER UPS work as quality power providers and protections for critical application, within such environments, energy management is crucial matter. The running costs must be minimized without compromising resilience, i.e. the ability to adapt to adverse external conditions whilst ensuring the complete availability of the services provided. Equipment must operate at the highest possible levels of efficiency to reduce the strain on critical power supplies and minimize the effect on the installation area. LEVER standard UPS models have always been compliant with the highest levels of efficiency in terms of energy protection and are classified according to a scale with 6 levels, corresponding with the efficiency value of the UPS with respect to the European Code of Conduct; this is known as the Eco Energy Level. The 6 levels have recently been updated to comply with the stringent new efficiency levels that the CoC requires for 2013-2014. In addition to this, the availability of the Smart Mode provides a further method for increasing efficiency, improving the Eco Energy Levels assessment. SMART MODE operating is an intelligent system able to switch the UPS in ECOmode (efficiency 98%) when the input mains is reliable and stable, transferring the UPS in On-Line mode in case mains parameters become without the ranges. While the mains returns within the right range for longer the UPS will be switch on ECOmode again.

Direct and Indirect cost effect

The direct cost effect are easily estimated comparing with a double conversion running at typical efficiency of around 93% at full load (92% at 50% of load), annual savings on the UPS can be considerable. For example at 0,15 €/kWh rate, for 100kVA UPS working at 50% load the saving is at least 3.500 €/year in almost stable network condition.

There are several indirect effects in better efficiency performance, basically are infrastructure investments and own running cost.

For example the UPS is kept in an air conditioned room. The heat losses from the UPS must be compensated for by air cooler, which further increases electricity consumption. Therefore, UPS efficiency affects the degree of air conditioning system in rated capacity and power consumption. For example only for running cost the saving for the above system 100kVA at 50% load will be at least 1.300 €/year at 0.15 €/kWh.





Software and Connectivity

LEVER UPS provides several solutions for monitoring and computer management.



The PowerShield is the UPS monitoring software with Multilanguage support with Multilserver shutdown also for cross-platform.

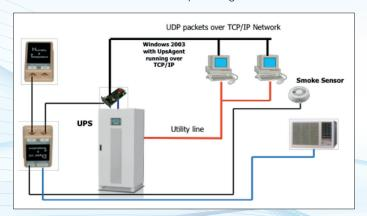
PowerShield³ STANDARD

- Version for Windows, Novell Netware, Linux and MacOS X.
- Can control a single UPS (via RS232 or TCP/IP).
- Actions scheduling.
- Full events managing (by-pass, alarm, etc.).
- Emails support, modem calls to TeleNETGuard.
- SNMP agent included.

PowerShield³ FULL

- Version for all operating systems supported.
- Support up to 32 UPS (or parallel-redundant system).

The SNMP agent has several parameter sensors (Temperature, Humidity, Digital Inputs etc.) providing the full solutions for the environment monitoring and control.





SNMP built in box and intellislot version




J-Bus/ModBus interface built in box and intellislot version



Remote Panel with LCD display



Alarms relavs cards



Multi I/O (Input and Output)



